## Carbon stock change in Danish forest soils since 1990 as evidenced by two repeated soil inventory networks

Lars Vesterdal<sup>a</sup>, Inge Stupak<sup>a</sup>, Ingeborg Callesen<sup>a</sup>, Lise Dalsgaard<sup>b</sup>


<sup>a</sup>University of Copenhagen <sup>b</sup>Norwegian Institute of Bioeconomy (NIBIO)






UNIVERSITY OF COPENHAGEN

### The Danish forest soil inventory implemented through the SINKS projects to support reporting on national GHG emission reduction commitments SINKS 2007-2011





SINKS 2007-2011 SINKS2 2015-2021





### Aims - expected improvements

- <u>Forest soil SOC stock changes</u>: Evidence for stable or changing forest floor and mineral soil C pools?
- <u>Forest floor SOC stock</u>: New pedotransfer functions based on forest floor depth to improve upscaling to national level by Danish National Forest Inventory
- <u>(Bulk density:</u> Updated pedotransfer functions to improve estimates, especially for "organic"/ hydromorphic forest soils (> 6% C))
- <u>(Change in soil C after afforestation:</u> Country-wide estimates of soil C change after afforestation of agricultural land) – see presentation by Lise Dalsgaard!

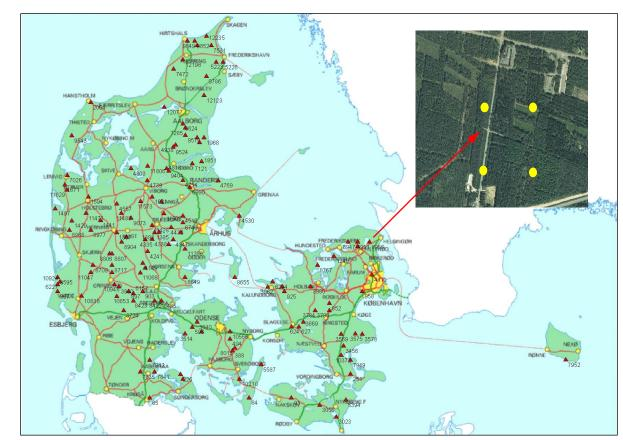
### The inventory networks

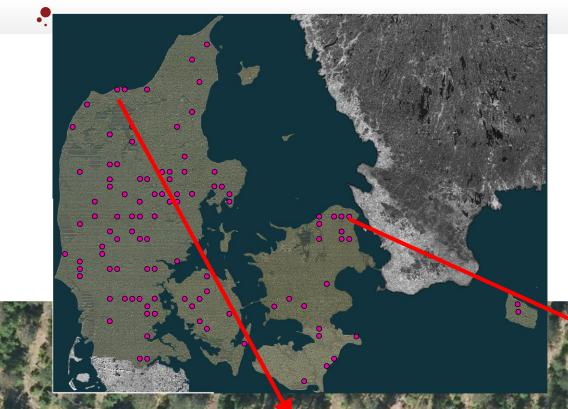
- "Nitrate Network"
- 7 x 7 km
- 126 forest plots, 50 x 50 m
- 10 subsampling points per plot



"National Forest Inventory"

- 200 x 200 m plot clusters in 2 x 2 km
- 140 clusters ~285 selected plots, r = 15 m
- 10 subsampling points per plot





### Plot design in Nitrate Grid

- 50 x 50 m plot
- 1990: 16 samples collected randomly
- 2007-08: 10 samples collected equidistantly along diagonal transect
- 2017-18: 10 samples collected in the same positions along transects



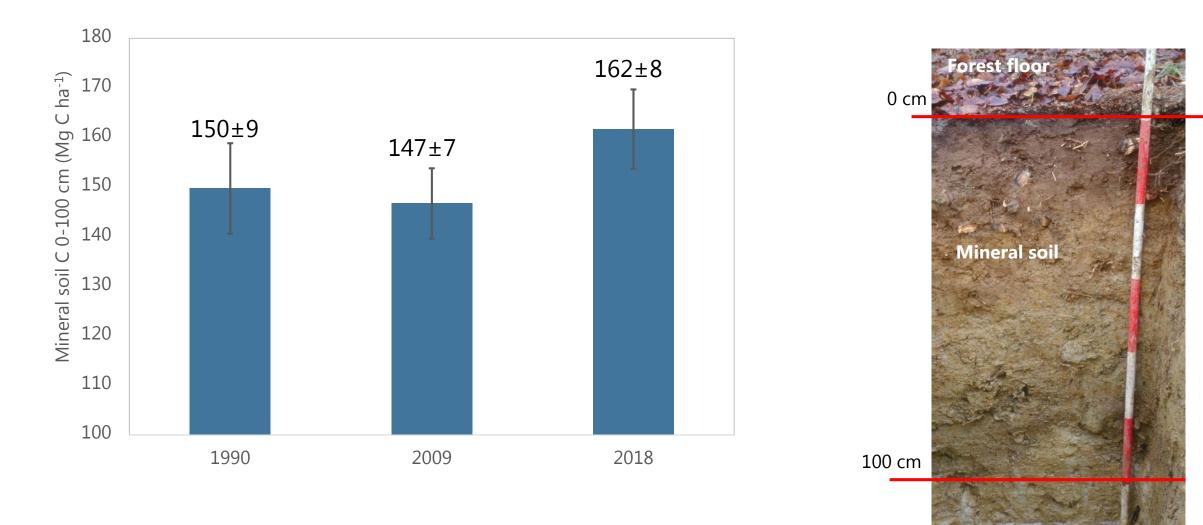


### Sampling of forest floor and mineral soil

- Forest floor: 2008, 2018
- Mineral soil: 1990, 2008, 2018
- Forest floor sampled using frame
- Mineral soil sampled in 5 layers: 0-10, 10-25, 25-50, 50-75, 75-100 cm
- Bulk density by pedotransfer functions (further developed in subproject)

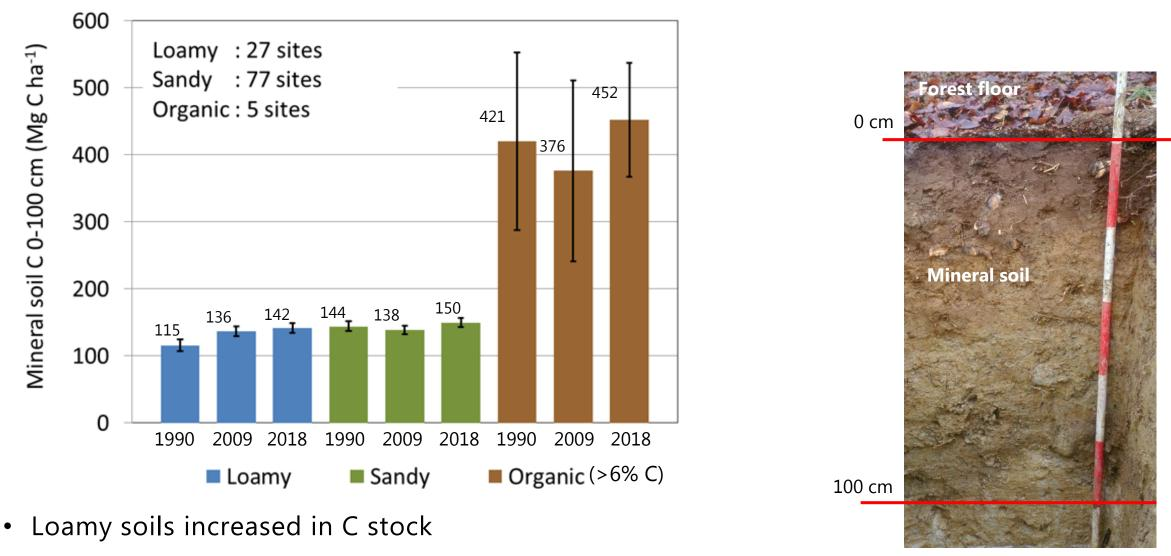


### Mineral soil C stock – overall change 1990 – 2008 - 2018



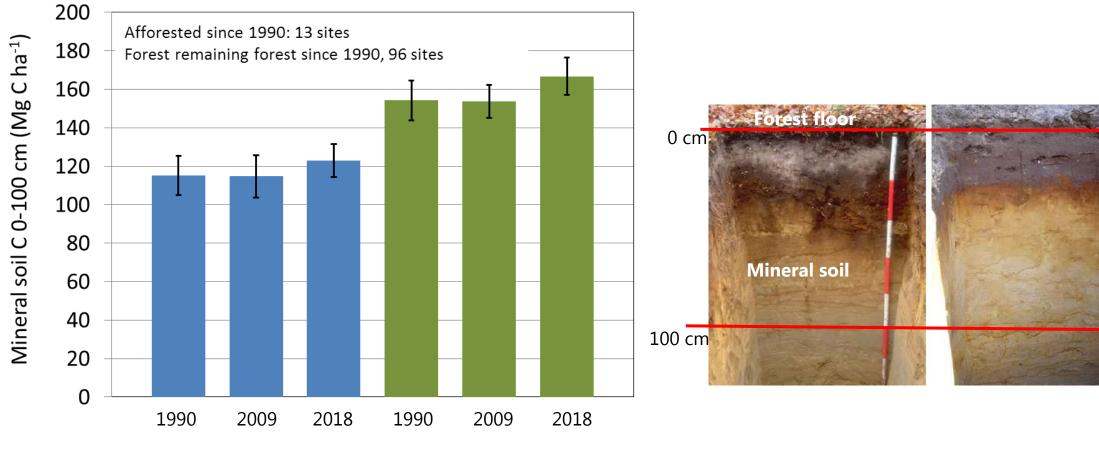
UNIVERSITY OF COPENHAGEN

### Mineral soil stock change by soil type I990 - 2008 - 2018



<sup>10/0</sup><sup>10/202</sup>Sandy soils were more stable

### Mineral soil C stock change in "old forest" and "former cropland"

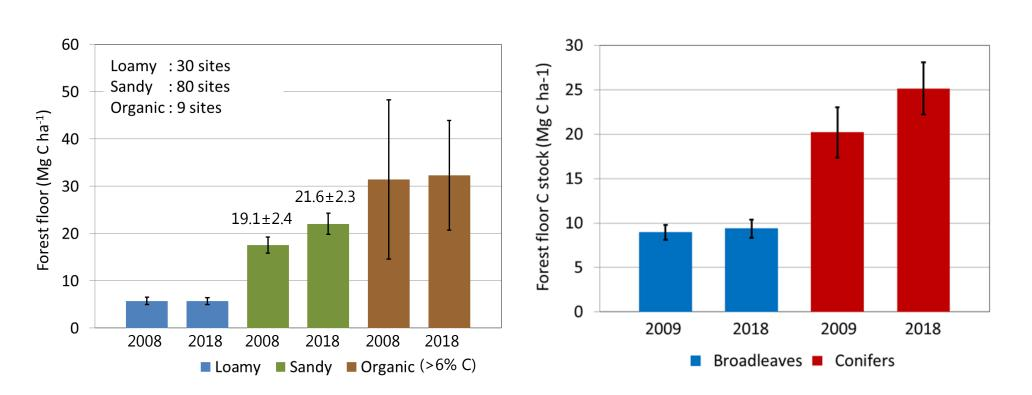


Afforested since 1990
Forest remaining forest since 1990

- Lower C stocks in former arable land
- Temporal pattern similar

10/09/2021

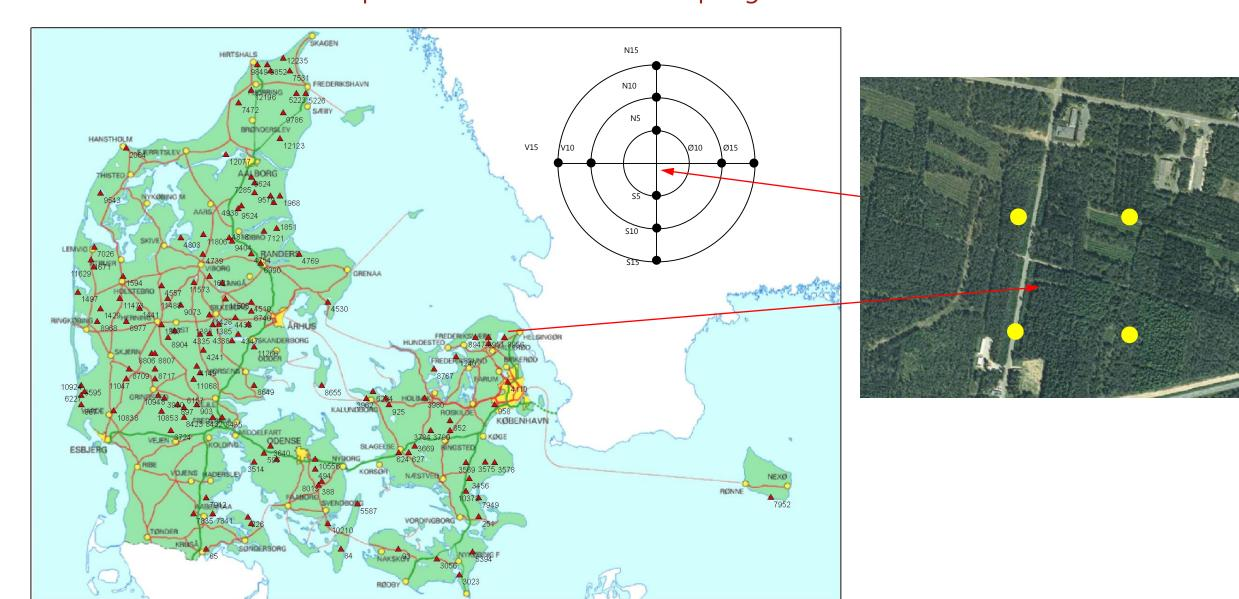
# Forest floor C stock change 2008 – 2018 - by soil type and tree species group



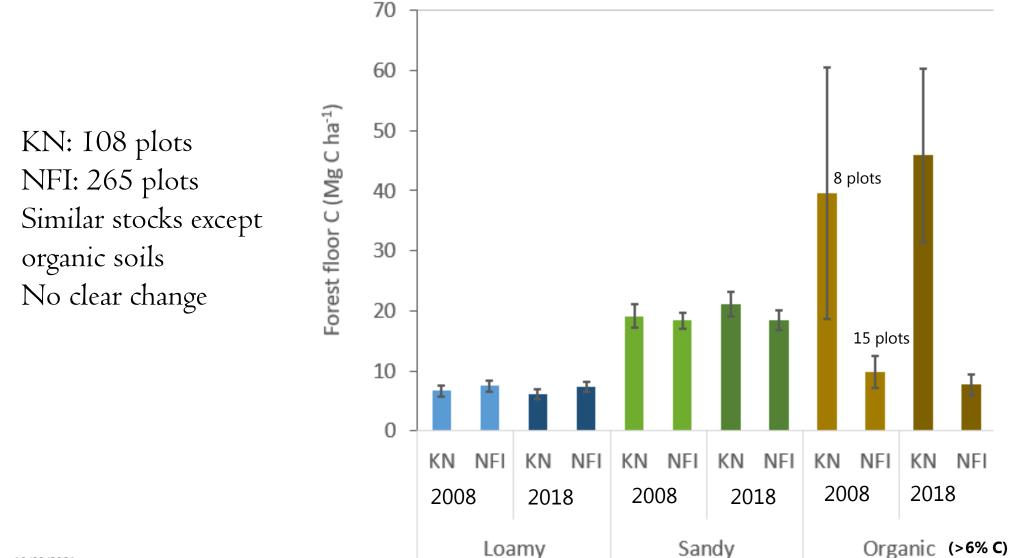
- Sandy soils and soils with conifers increased
- Loamy soils had stable forest floor C stocks at ca. 6 Mg C ha<sup>-1</sup>.

UNIVERSITY OF COPENHAGEN

#### **Extension of inventory to NFI plots** 140 NFI clusters ~300 plots retrieved for soil sampling



### Forest floor C stock change in the two inventory networks – sneak peak...



•

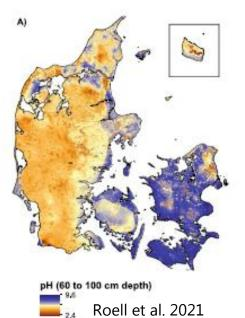
•

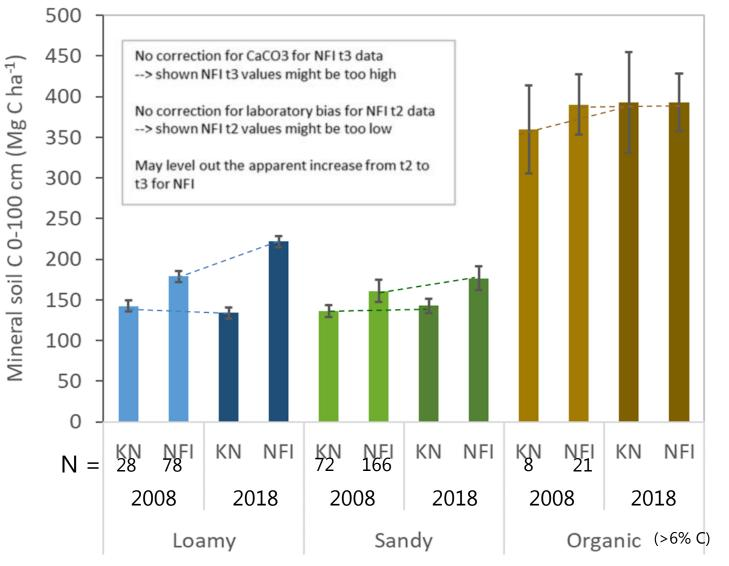
۲

•

# Mineral soil C stock change in the two inventory networks – sneak peak...

- KN: 108 plots
- NFI: 265 plots
- Higher stocks in NFI
- Increasing stocks in NFI
- Corrections to be implemented

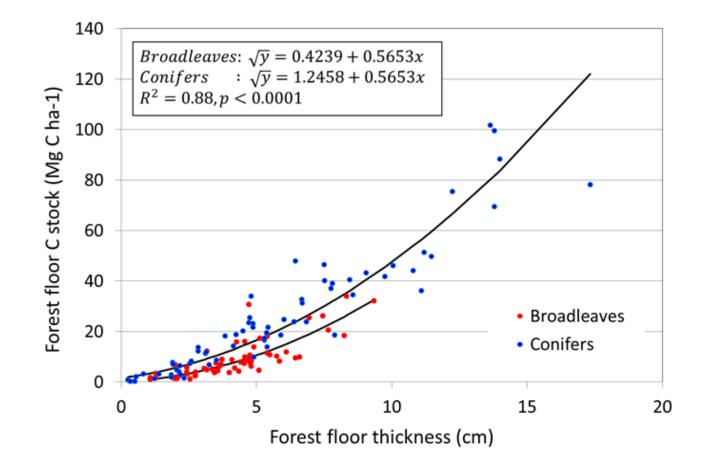




### Modelling forest floor C stock from forest floor thickness – pedotransfer functions



10 cm ~ 40 t C/ha





### Conclusions, challenges and outlook

- Inventory networks established with other main aims, no forest floors sampled in 1990...more dynamic part of soil profile missing, corrections ongoing...
- Small temporal changes observed compared to variability
- Mineral soil C influenced by soil type (texture, drainage)
- Forest floor C influenced by tree species and soil type
- Forest floor C stocks can be predicted from NFI measurements of forest floor depth
- Merging of Nitrate Network (130 plots) with NFI (ca. 280 plots) expected to improve C stock change estimates



### NFI plot 9849G 2010

2019

Thank you!

9849G 36-10 C -> N

# Pedotransfer functions for bulk density – extension to soils >6% C - new measurements

